





REPORT ON STUDENTS OF UNIVERSITI TEKNOLOGI MARA READINESS TOWARDS THE OPEN & DISTANCE LEARNING



CONTENTS

INTRODUCTION

• Introduction to the report

ABOUT THE DATA

- Background of the respondents
- Respondents according to faculty
- Faculty code

RESULTS OF ANALYSIS

- Students Readiness
- Internet access & device facilities
- Students' internet data plan

ODL ALTERNATIVE PLATFORM

• Alternative Platform Usage Scale



PURPOSE OF THE ANALYSIS



Identify the students' readiness and availability from various perspectives towards the Open & Distance Learning.

Identify the suitability of application of ODL by faculties.





Identify the necessity

For ODL to minimize the constraints and barrier.

Identify the various types of platform for the purpose of ODL following to the students preferences.









RESPONDENTS INVOLVED IN THE STUDENTS READINESS SURVEY

LEVEL OF STUDY

STUDY MODE

102,363 STUDENTS Faoundation/Pre-Diploma: 13,730

Post Graduate: 7,265

Undergraduate: 81,368

Long Distance Learning: 1.25%

Off-Campus: 0.23%

Part Time: 2.25%

Full Time: 96.27%



TOTAL RESPONDENTS BY FACULTY

Faculty	Total Respondents	Faculty	Total Respondents
Akademi Pengajian Islam & Kontemporari	1,645	Fakulti Kejuruteraan Elektrik	2,671
Akademi Pengajian Bahasa	1,144	Fakulti Filem, Teater & Animasi	1,148
Fakulti Perakaunan	7,462	Fakulti Sains Kesihatan	1,931
Fakulti Sains Pentadbiran & Pengajian Polisi	5,796	Fakulti Pengurusan Hotel & Pelancongan	5,348
Fakulti Sains Gunaan	7,459	Fakulti Pengurusan Maklumat	4,222
Fakulti Seni Bina & Perancangan Ukur	10,590	Fakulti Undang Undang	1,568
Arshad Ayub Graduate Business School	356	Fakulti Kejuruteraan Mekanikal	2,580
Fakulti Seni Lukis & Seni Reka	3,065	Fakulti Perubatan	480
Fakulti Pengurusan Perniagaan	19,738	Fakulti Muzik	280
Fakulti Kejuruteraan Kimia	2,071	Fakulti Farmasi	893
Fakulti Kejuruteraan Awam	3,791	Fakulti Peladangan & Agroteknologi	1.636
Fakulti Komunikasi & Pengajian Media	1,882	Fakulti Sains Sukan & Rekreasi	1.855
Fakulti Sains Komputer & Matematik	9,144	Pusat Asasi	1,519
Fakulti Pergigian	23	Others (Not stated)	1,249
Fakulti Pendidikan	817		



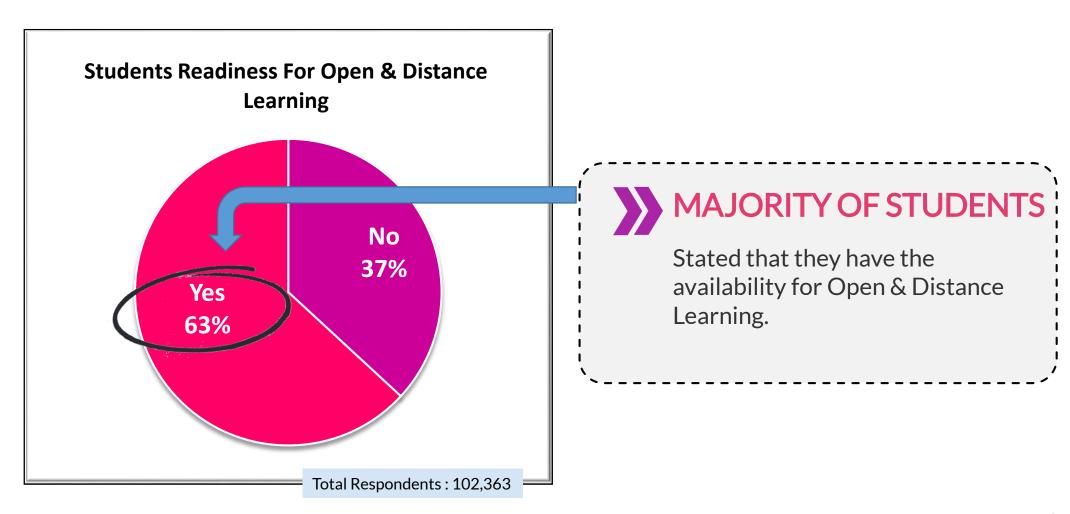
FACULTY CODE

Faculty	Code	Faculty	Code
Akademi Pengajian Islam & Kontemporari	ACIS	Fakulti Kejuruteraan Elektrik	EE
Akademi Pengajian Bahasa	APB	Fakulti Filem, Teater & Animasi	FF
Fakulti Perakaunan	AC	Fakulti Sains Kesihatan	HS
Fakulti Sains Pentadbiran & Pengajian Polisi	AM	Fakulti Pengurusan Hotel & Pelancongan	НМ
Fakulti Sains Gunaan	AS	Fakulti Pengurusan Maklumat	IM
Fakulti Seni Bina & Perancangan Ukur	AP	Fakulti Undang Undang	LW
Arshad Ayub Graduate Business School	AA	Fakulti Kejuruteraan Mekanikal	EM
Fakulti Seni Lukis & Seni Reka	AD	Fakulti Perubatan	MD
Fakulti Pengurusan Perniagaan	ВМ	Fakulti Muzik	MU
Fakulti Kejuruteraan Kimia	EH	Fakulti Farmasi	PH
Fakulti Kejuruteraan Awam	EC	Fakulti Peladangan & Agroteknologi	AT
Fakulti Komunikasi & Pengajian Media	МС	Fakulti Sains Sukan & Rekreasi	SR
Fakulti Sains Komputer & Matematik	CS	Fakulti Pendidikan	ED
Fakulti Pergigian	DS		

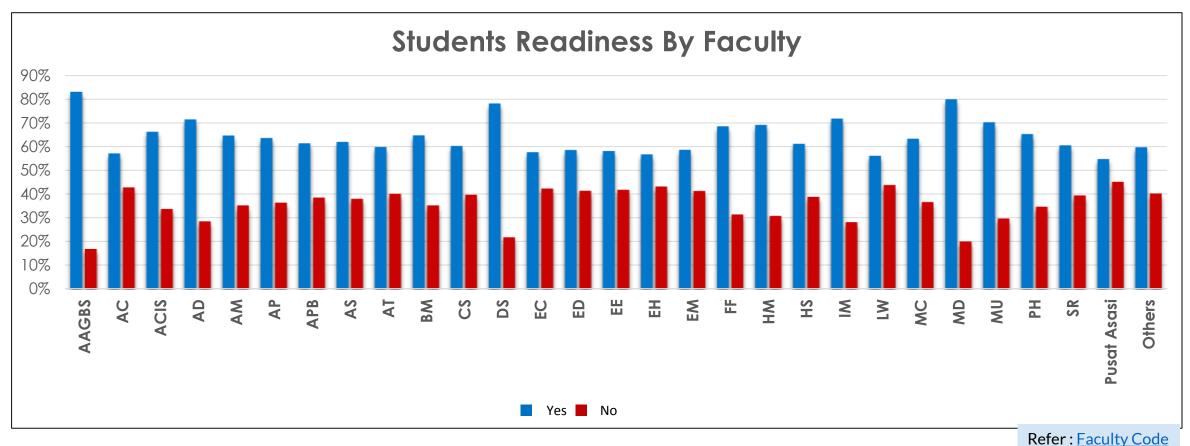




STUDENTS' READINESS

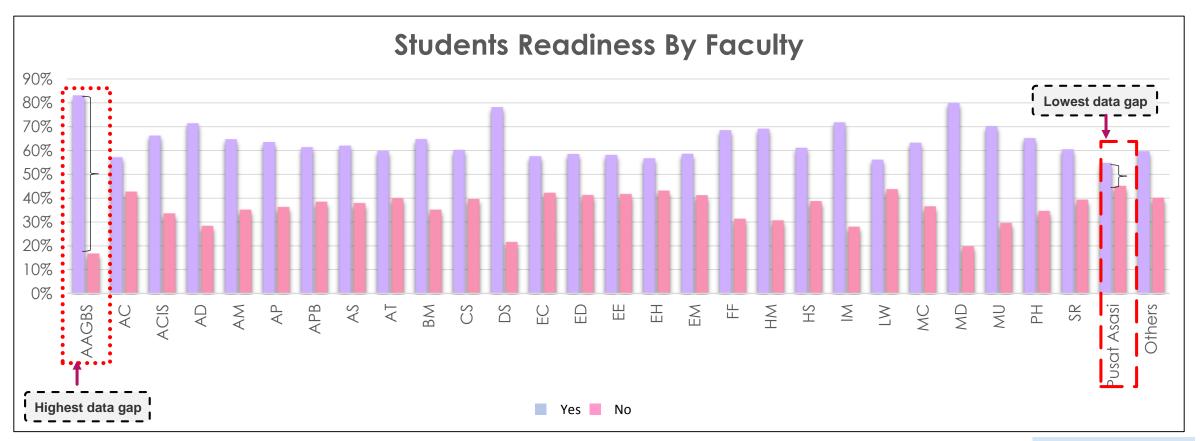
















	Students Readiness By Faculty(%)			Students Readiness By Faculty(%)	
Faculty	Yes	No	Faculty	Yes	No
AAGBS	83.15	16.85	EH	56.93	43.07
AC	57.30	42.70	EM	58.80	41.20
ACIS	66.38	33.62	FF	68.64	31.36
AD	71.55	28.45	HM	69.28	30.72
AM	64.84	35.16	HS	61.26	38.74
AP	63.73	36.27	IM	71.93	28.07
APB	61.54	38.46	LW	56.31	43.69
AS	62.13	37.87	MC	63.44	36.56
AT	60.02	39.98	MD	80.00	20.00
ВМ	64.87	35.13	MU	70.36	29.64
CS	60.40	39.60	PH	65.40	34.60
DS	78.26	21.74	SR	60.70	39.30
EC	57.79	42.21	Pusat Asasi	54.97	45.03
ED	58.75	41.25	Others	59.89	40.11
EE	58.33	41.67			

Students Readiness By Faculty

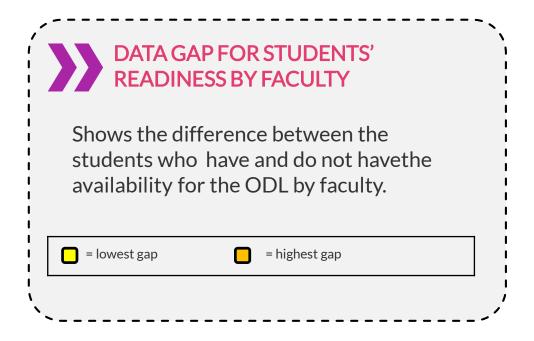


- Table shows the students' readiness by faculty.
- The survey shows that majority of the students by faculty
- Surveys show that the majority of students according to the faculty think they have availability for online P&P.

Refer: Faculty Code



	Data Gap	- "	Data Gap
Faculty	(%)	Faculty	(%)
AAGBS	66.29	EH	13.86
AC	14.61	EM	17.60
ACIS	32.77	FF	37.28
AD	43.10	НМ	38.56
AM	29.68	HS	22.53
AP	27.46	IM	43.87
APB	23.08	LW	12.63
AS	24.25	MC	26.89
AT	20.05	MD	60.00
ВМ	29.75	MU	40.71
CS	20.80	PH	30.80
DS	56.52	SR	21.40
EC	15.59	Pusat Asasi	9.94
ED	17.50	Others	19.78
EE	16.66		

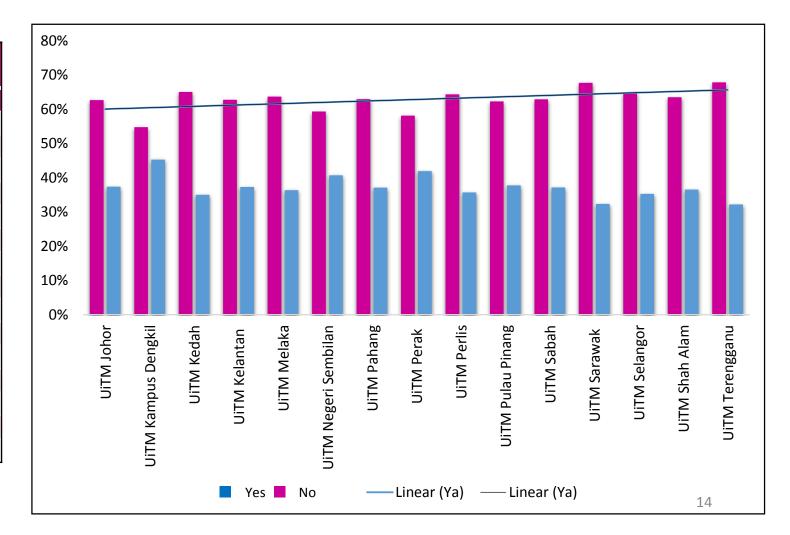




Refer: Faculty Code

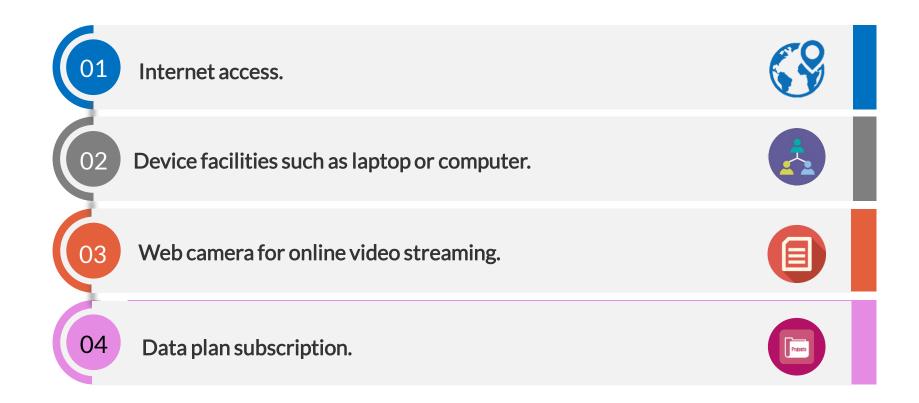
STUDENTS' READINESS BY BRANCHES

	Students Readiness (%)	
UiTM Branches	Yes	No
UiTM Johor	62.63	37.37
UiTM Kampus Dengkil	54.76	45.24
UiTM Kedah	65.03	34.97
UiTM Kelantan	62.71	37.29
UiTM Melaka	63.65	36.35
UiTM Negeri Sembilan	59.32	40.68
UiTM Pahang	62.92	37.08
UiTM Perak	58.11	41.89
UiTM Perlis	64.32	35.68
UiTM Pulau Pinang	62.27	37.73
UiTM Sabah	62.86	37.14
UiTM Sarawak	67.69	32.31
UiTM Selangor	64.75	35.25
UiTM Shah Alam	63.46	36.54
UiTM Terengganu	67.84	32.16



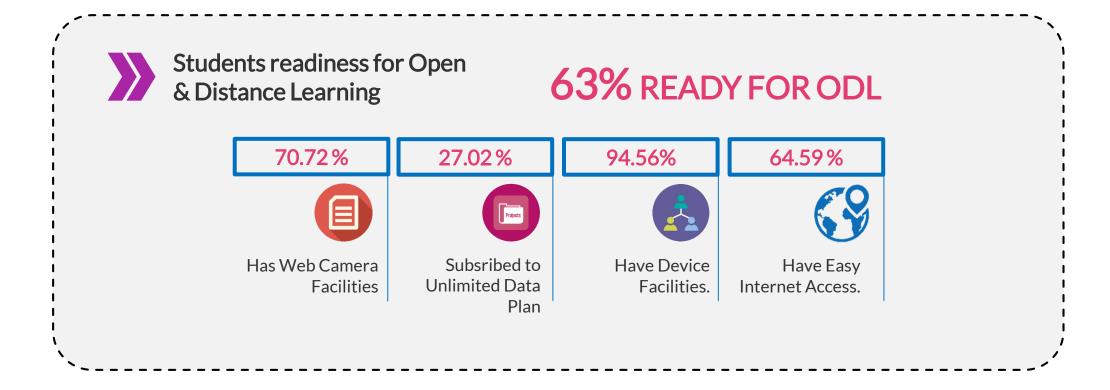


OPEN & DISTANCE LEARNING FACILITIES





STUDENTS' READINESS





STUDENTS' READINESS



Students' readiness for Open & Distance Learning

37% NOT READY FOR ODL

44.37%

28.11%

Majority of the

students have an

internet plan less

than 5GB.


Do Not Hay

63.81%

Do Not Have Device Facilities. 77.14%



Do Not Have Internet Access.

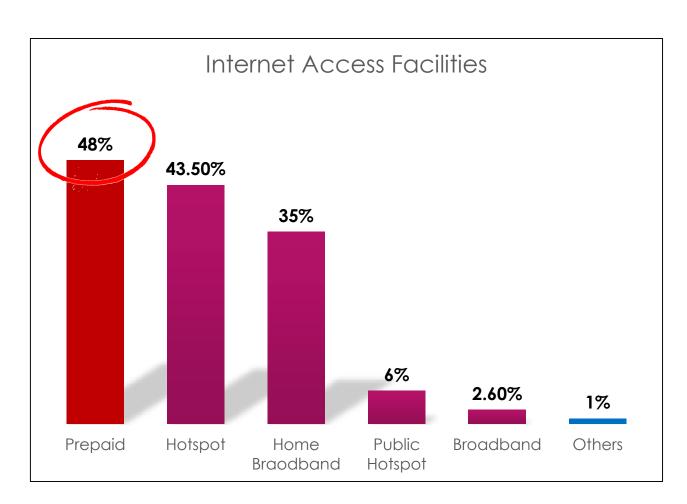


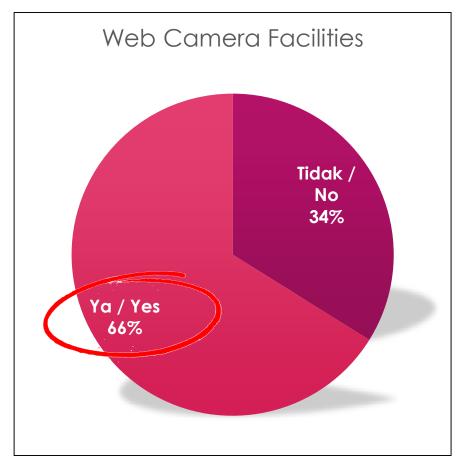






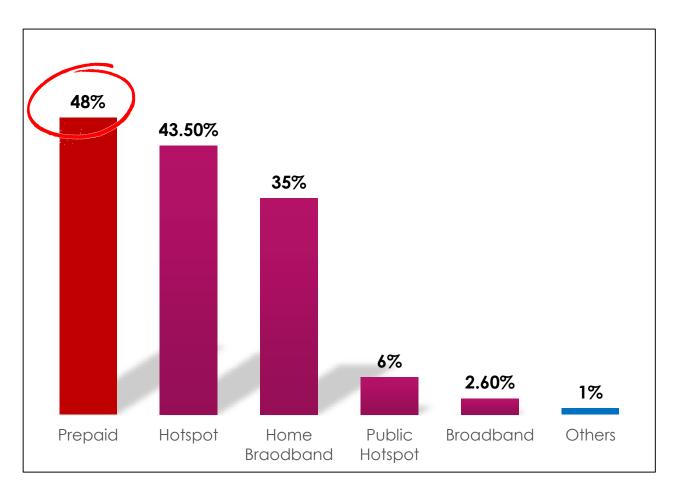
INTERNET ACCESS & DEVICES FACILITIES







ACCESS OF INTERNET & DEVICES FACILITIES





Internet Access Facilities

- Access of internet is the most important medium for the ease of ODL.
- Based on the graph, there are various internet access for students depending on the availability.
- Use of own internet or data is one of the best alternative for students besides public hotspot & wifi connection.

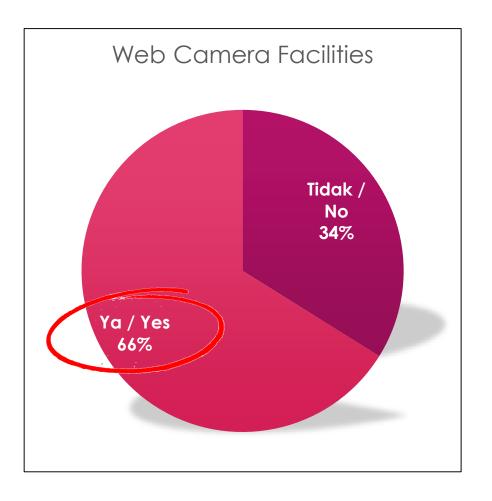


INTERNET ACCESS & DEVICES FACILITIES



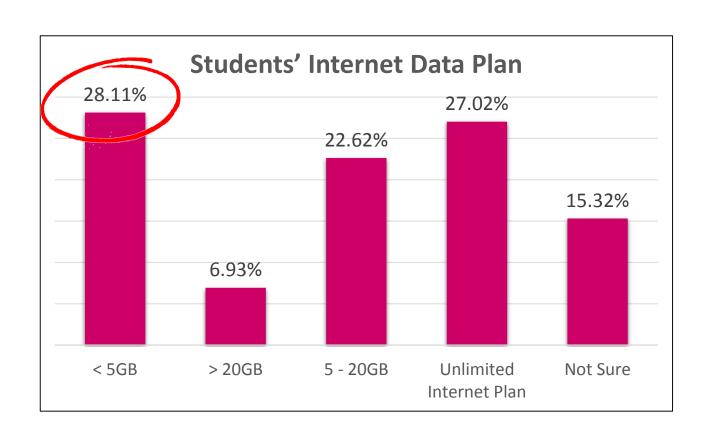
Internet Access Facilities

- O Some students may not have devices facilities which enables and facilitates them for ODL activities through online platform.
- Even though majority of the students have the web camera facilities, however from the survey,
 34% students do not have this facilities.





STUDENTS' INTERNET DATA PLAN




- Majority of the students (28.11%) subscribes to less than 5GB internet plan. This may cause the students to face difficulties during ODL.
- Total of 27.02% students subscribes to unlimited internet data plan which brings easy access to the students and maximizing the use of online applications for the purpose of ODL.





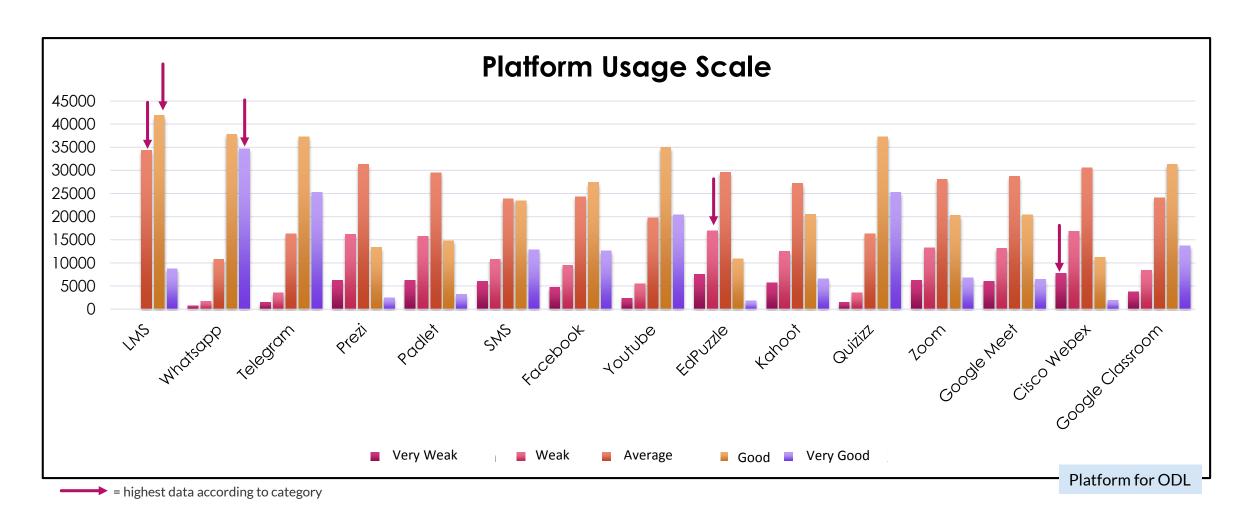
ALTERNATIVE PLATFORM FOR ODL

- There are various alternative Open & Distance Learning platforms for the lecturers and students.
- The survey recorded students' perspective on their preferences and suitability on various ODL platforms.





ALTERNATIVE PLATFORM FOR ODL





25

THANK YOU

PREPARED BY:

CENTRE FOR INNOVATIVE DELIVERY & LEARNING DEVELOPMENT, ACADEMIC AFFAIRS DIVISION



